

### 2024 State of Children's Health

# **COUNTIES BY THE NUMBERS**

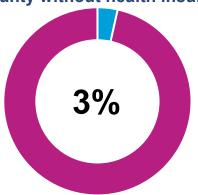
### **Luzerne County**

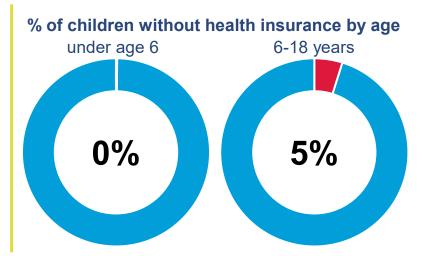
Urban

Children (under age 21) living in the county

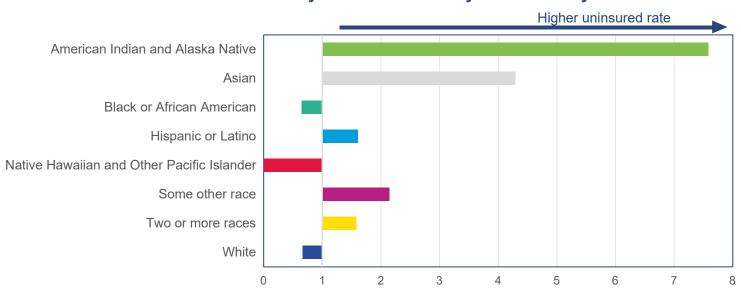
<u> 78,992</u>

% of all children (under age 19) in the county without health insurance





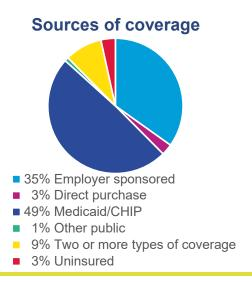
#### Children more likely to be uninsured by race/ethnicity

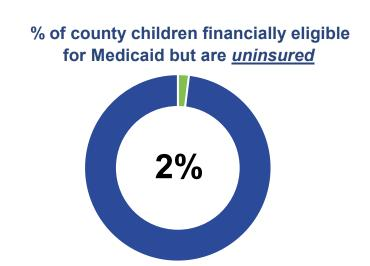


Bars to the right of 1.1 show overrepresentation, meaning the uninsured rates are higher than expected based on the proportion of this race within the county's child population. An index of 1.0 indicates no disproportionality. Bars to the left of 1.0 indicate underrepresentation, meaning the uninsured rates are lower than expected.

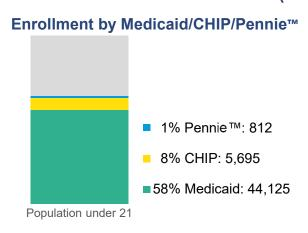
The index is based on American Community Survey 5-year estimates (2018-2022).

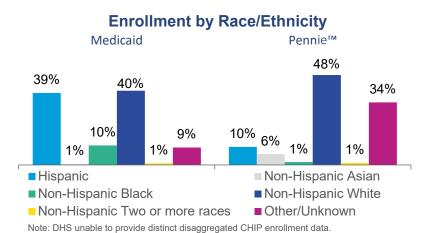
<sup>\*</sup> No child population of this race exists in the county.





#### **Enrollment in Publicly Funded or Supported Health Insurance** (September 2024)





## Pennie™ Enrollment 66% **Medicaid or CHIP** eligible

Of those Pennie™ enrollments with known income levels, 73 are eligible for Medicaid 466 are eligible for free or subsidized CHIP

**Enrollment by Age** 157 Under 6 years Pennie™ 413 6-18 years 242 19-20 years Medicaid 13,374 27,458 3.293 ■ 6-18 years ■ 19-20 years ■ Under 6 years Note: DHS unable to provide CHIP enrollment data by age.

#### **Health Insurance Plans Available in Luzerne County**

Medicaid: Physical: AmeriHealth Caritas PA, Geisinger, Health Partners, UPMC

Behavioral: Community Care Behavioral Health Organization

■ CHIP: Aetna, Geisinger, Highmark, KidzPartners, UnitedHealthcare, UPMC

Pennie™: Ambetter, Geisinger, Highmark, Oscar, UPMC



