

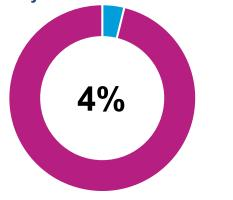
# 2024 State of Children's Health COUNTIES BY THE NUMBERS

## **Columbia County**

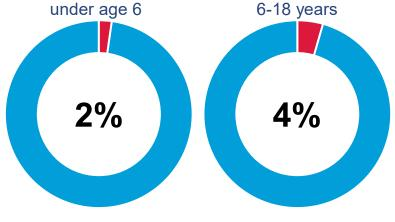
Urban-Mix

# Children (under age 21) living in the county 16,754

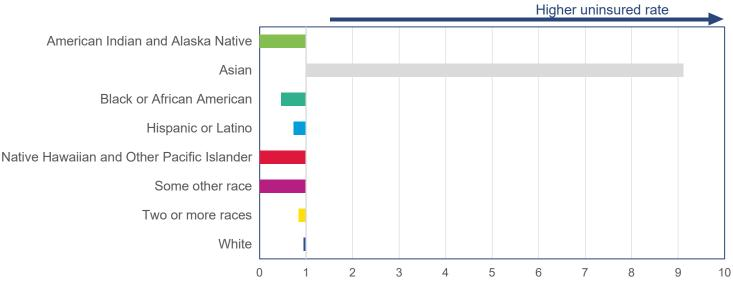
% of all children (under age 19) in the county without health insurance







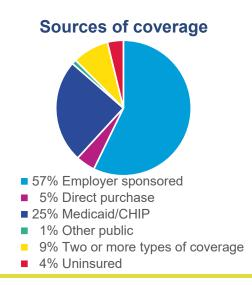
Children more likely to be uninsured by race/ethnicity



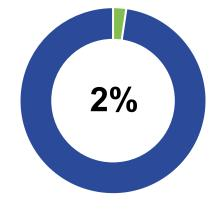
Bars to the right of 1.1 show overrepresentation, meaning the uninsured rates are higher than expected based on the proportion of this race within the county's child population. An index of 1.0 indicates no disproportionality. Bars to the left of 1.0 indicate underrepresentation, meaning the uninsured rates are lower than expected.

The index is based on American Community Survey 5-year estimates (2018-2022).

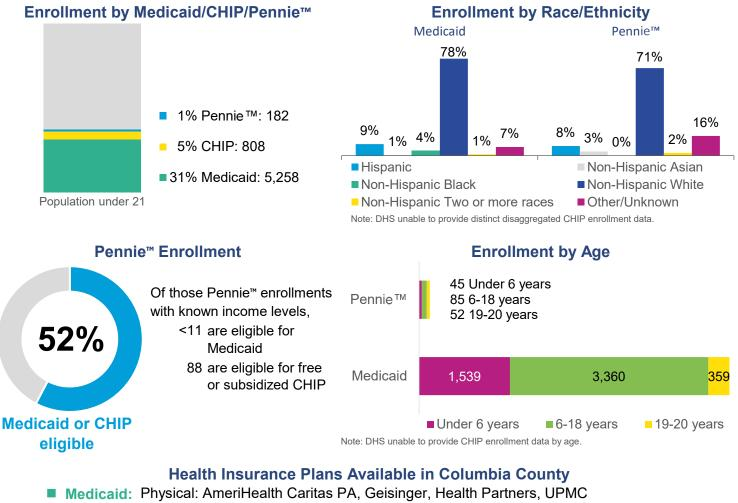
\* No child population of this race exists in the county.



#### % of county children financially eligible for Medicaid but are <u>uninsured</u>



### Enrollment in Publicly Funded or Supported Health Insurance (September 2024)



- Behavioral: Community Care Behavioral Health Organization
- **CHIP:** Capital Blue Cross, Geisinger, Highmark, KidzPartners, UnitedHealthcare, UPMC
- Pennie<sup>™</sup>: Capital Blue Cross, Geisinger, Highmark, UPMC





717-236-5680 | www.papartnerships.org